

FUND FACT SHEET

incometrustone.com

we take another approach

FUND OVERVIEW INVESTMENT HIGHLIGHTS

Capital Direct I Income Trust is an open-end investment trust governed by the laws of Ontario. The trust is a pooled investment vehicle that holds a portfolio of residential mortgage loans to generate stable distributions to unitholders.

Preserve Capital⁽¹⁾
Generate Quarterly Income for Investors
Stable \$10 Unit Value

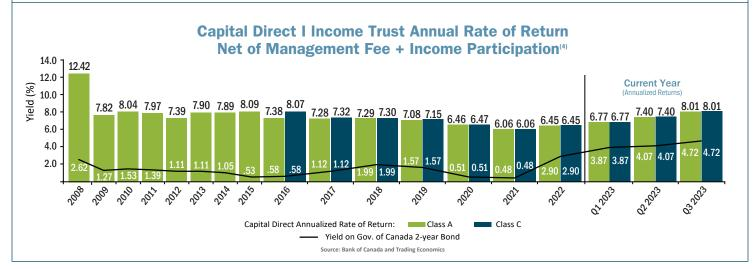
	FUND DETAILS OF CAPITAL DIR	(As of September 30, 2023)		
Manager	Capital Direct Management Ltd.	Weighted Average LTV	52.3%	
Fund Type	Open-ended Investment Trust	Registered investment Qualified	\$391 Million BC, AB, ON, Atlantic ComputerShare Trust Company of Canada	
Inception Date	June 2006	(TFSA, RESP, RRSP, RRIF) Total Assets		
Minimum Investment	\$5,000	Geographical Diversification		
Term of Mortgages	Limited to 2 years maximum	Trustee		
Distributions	Quarterly			
Dividend Reinvestment Plan (DRIP)	Yes	Closings	Monthly	
Class A Annualized Return for Q3 2023	8.01%(2)	Analyst Rating	2- (Very Good Return to Risk Ratio) ⁽³⁾	
Mortgage Type	Residential			

Unit Class	Commission	Trailer	Management Fee	Income Participation	Redemptions
A	1.5%	1%	2% Net Assets	20% Maximum	Monthly
С	none	1%	2% Net Assets	20% Maximum	Monthly

REDEMPTIONS

Class A and C: Units are retractable by written notice not less than 21 days prior to the last business day of any month in any year at a retraction price equal to the declared but unpaid Return plus the Net Assets Value per Unit subject to the following charges:

Class A		Class C	
Time of Redemption	DSC Charge	Time of Redemption	Short Term Trading Charge
Prior to the 1st Anniversary of Acquisition	5%	Within the 1st 180 Days of Acquisition	2%
After 1st Anniversary but before 2nd Anniversary	4%	After 180 Days	0%
After 2nd Anniversary but before 3rd Anniversary	3%		
After 3rd Anniversary but before 4th Anniversary	2%		
After 4th Anniversary but before 5th Anniversary	1%		
After 5th Anniversary of Acquisition	0%		



All investments carry risk. Past performance is not an indication of future returns.

⁽¹⁾ Management's assessment, based upon loss history and loan to value ratio.

⁽²⁾ Annualized return is based on Q3 2023 income produced by the Class A Units of the Trust.

⁽³⁾ Fundamental Research Corp., December 2022.

⁽⁴⁾ Annual return is based on income produced by the assets of the Trust in that year after any voluntary reduction in Management fees or Income Participation. Annualized quarterly return (indicated by "Q") is based on income produced by the assets of the Trust in that quarter.



FUND FACT SHEET

incometrustone.com

we take another approach

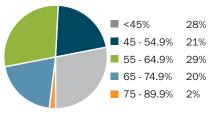
PORTFOLIO SUMMARY

Loan-to-Value (LTV)Calculated as financing outstanding divided by the value of security pledged.

Weighted Average LTV 52.3%

Security Position

Place in line held by the Fund should a borrower default.



54%

1st

2nd 44%

3rd 2%

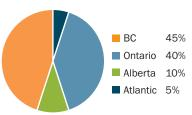
Term to Maturity

The remaining number of months until the principal of a mortgage is scheduled to be repaid.



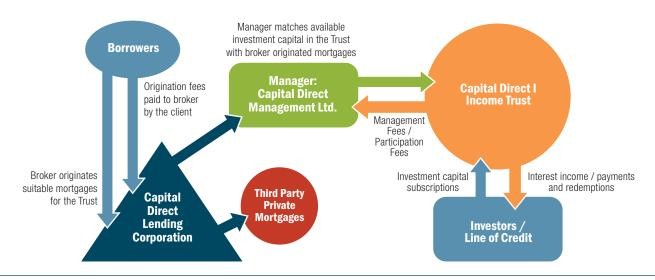
Location of Mortgages

Geographically diversified mortgages primarily within 90 km of major urban areas.



Source: Company Reports

OVERVIEW



Capital Direct Management Ltd.

Suite 305 555 West 8th Ave. Vancouver, British Columbia. V5Z 1C6

Tel: 604-430-1498 Fax: 604-430-3287 Toll Free: 1-800-625-7747 Email: CDIT@CapitalDirect.ca

VANCOUVER

Sales & Marketing Contact:

Tim Wittig
Vice President

Phone: 1-800-625-7747

Email: DealerServices@CapitalDirect.ca

Compliance:

Barbara Insley
Chief Compliance Officer

Phone: 1-800-625-7747

Email: Blnsley@CapitalDirect.ca

Back Office Administrator

SGGG Fund Services Inc.

Head Office Address 121 King Street West, Suite 300, Toronto, ON, M5H 3T9 Phone (Account Inquiry): 416-967-0038 option 1 or 1-888-967-0038

General Processing Fax: 416-967-1969

Email:

AdminServices@sgggFSI.com

Website:

www.sgggFSI.com